

# Ballarat Radio Model Flying Club Inc.

Web site: www.brmfc.org.au Inc. No. A0001288M

## **NEWSLETTER – January, 2015**

## Committee 2014/2015

President: Graeme Allen (0418 534 983) Vice President: Max Rowan (0409 011 160) Treasurer: Nick Katsikaros (0438 559 985) Secretary: Jeff Dowsley (0427 565 791) Ordinary member 1: Peter Evans (0438 643 949) Ordinary member 2: Murri Anstis (0413 353 739) **Officers** 

Returning Officer: (The Secretary)
Public Officer: (The Secretary)

Publicity Officer:Graeme Allen(0418 534 983)Safety Officers:Mat Werner(0450 483 838)

Newsletter Editors: Roger Carrigg (0437 842 277)
Glenn White (0412 641 188)

Nick Katsikaros

Field Maintenance: Murri Anstis (0413 353 739)

Contacting BRMFC: Secretary: Jeff Dowsley.

Ph: (03) 5341 3589, Mob: 0427 565 791, Email: secretary@brmfc.org.au

Newsletter Editor: Roger Carrigg.

Ph: (03) 5334 2189, Mob: 0437 842 277, Email: editor@brmfc.org.au

Note the meeting location.

The next general meeting is to be held at the <u>Field Air Offices at Ballarat Airport</u> on Wednesday January 28<sup>th</sup> 2015 commencing at <u>7.30PM</u>. Please come along to the meetings and support your club and be part of the decision making process. <u>Don't forget to bring a plate for supper</u>.

## Agenda Items for the next meeting

- 1. Trawalla Establishment Progress
- 2. Field Maintenance

## Points of interest from the last meeting

Extract of newsworthy items from the minutes of the last meeting. Note: Some events/activities may have concluded or been modified as circumstances change.

These were printed in the <u>December 2014</u> newsletter. We don't hold a meeting in December.







#### **Best Wishes Glenn**

Please spare a few kind thoughts for Glenn White who is recuperating at the Epworth Hospital in Richmond after undergoing a heart triple by-pass operation.

Shortly after coming back from Europe & the UK where they took in the Scale World Championships in France, Glenn said he had been feeling out of breath after a short walk and more particularly after pushing the lawn mower. He had an appointment with a specialist on Monday the 19<sup>th</sup> January then went into St John's Hospital for tests on Wednesday 21<sup>st</sup>. Following what the Doctors discovered he was taken down to the Epworth Hospital and operated on, on Friday morning.

From what we understand he will be there for about a week and then back to Ballarat to rest and recover.

I had a ring from Glenn's wife Judy on Monday evening and she said he is coming along well, but expects him to be there for another week. Glenn is in Room 18, ward 6ES at the Epworth Hospital, 89 Bridge Road, Richmond VIC 3121.

- 3. Christmas Function Report
- 4. Agenda and Location of next meeting

On behalf of all the members Glenn, we wish you a speedy recovery and hope to see you at the field in a short while.







(0438 559 985)

#### VMAA News

- VMAA Trophy dates will be 25<sup>th</sup> and 26<sup>th</sup> of April 2015.
- MAAA/VMAA Sandown display discussion as to format, gate receipts, flight line control All approvals and permits have been acquired.
- Anthony Mott congratulated on setting a new Australian Record for endurance electric flight FAI model classification #171







### The move to Trawalla

Things are still happening at Trawalla. Peter Evans sourced a couple of rectangular shade awnings online and oversaw there erection on the Sunday after Christmas Day. We probably need a couple more out the front to accommodate more people, but in any case it is a good start


The top corner of the kitchen door needs to be rounded off because it can touch the awning depending on the wind direction and how it balloons the awning. Just be very careful opening and closing the door. (It's a bit like a caravan and annexe scenario where they fit a wheel at the

Newsletter January 2015.docx: 27 January, 2015

top of the door to allow it to roll along the material without tearing it.)



Above & below. Peter Evans is working on fixing the shade awnings to the structures and the centre post support. (Photos taken on 28<sup>th</sup> December.)



Murri Anstis has continued on with the roofing iron over the two containers and the kitchen. All the flashing and spouting has also been fitted.



All the roof flashing has now been fitted which tidies up the new work considerably. (Photo taken on 11<sup>th</sup> January.)

On Wednesday 7<sup>th</sup> January, one of the really hot days, Kevin and Doug worked like troopers digging the trench along the back wall to take the spouting down pipes underground then up to the water tank. Fortunately this was done just in time before we got the heavy rain which 30% filled the tank. On Sunday the 11<sup>th</sup> we worked out what fittings were needed to plumb the tank outlet back to the tap in the kitchen sink. This time a water filter was part of the job so the water might not be fully flavoured any more. The following Sunday (18<sup>th</sup>) the water was connected to the tank and also a new regulator for the LPG supply to the kitchen stove was purchased and fitted. The old one was leaking and wasting gas if not nipped up

extremely tight – the new one has a rubber seal and only needs to be finger tight. Glenn (when he is back on deck) is going to run a copper pipe under the kitchen so we can move the cylinder around the back near the water tank.



This shot shows the down pipes (there are two on the kitchen and one on each container) and the fill pipe going into the tank. (Photo taken on 11<sup>th</sup> January.)

The recent rain has helped to green up the field and settled the fill that we spread around the runways and taxiways mid-December last year. The grass is also starting to shoot through.



The north/south runway is looking pretty good now after we spread fill over it late last year. The recent rain has settled it down and generated some green growth. The boundary of the runway has lost some definition – that will be restored no doubt the next time it is mowed.





### New Models seen at field

Peter Evans is making his first foray into petrol powered models and has bought one of Mat's old models an 80" (or thereabouts) Extra powered by a 45cc engine.

After installing his radio gear, Peter had the Extra out at the field on Sunday the 18<sup>th</sup> for a test flight and I think at the last minute Mat offered to do the honours. Perhaps fortunately so because it turned out to be extremely tail heavy. I'm not suggesting Peter could not have handled it being a very competent pilot but in reality it could not have been in safer hands. Mat was struggling with it and after a few landing attempts managed to get it down for a smooth tailwheel first landing.



Must be some final checks going on. I think that is when Mat offered to do the test flight.



The Extra on take-off with Mat at the helm. Gee those wheels are big – we should call it big foot.





The Extra coming in to land under extreme difficulty being so tail heavy and not enough down trim available. It turned out to be a very nice landing although this was at least the third approach.

Peter had it out again last Sunday (25<sup>th</sup>) after moving the CofG forward but decided not to fly as it was rather windy although not turbulent.





Mario Schembri from the Northern Flying Group came up on Sunday to talk over some engine problems with Mat Werner. Mario said the DLE55 rear exhaust starts to misfire after it has been running for a while. We noticed (heard) it misfire erratically after it had been in the air for quite some time doing aerobatics. With two strokes it can really only be fuel or ignition but the feeling was it is most likely caused by the ignition module getting too hot.

ayne had a small foam electric Ryan monoplane out for a test flight on Sunday the 18<sup>th</sup> January. He said that it's been on the bench for quite a while and it was about time it was flown.



Wayne with his electric powered foam Ryan monoplane on Sunday January  $18^{th}$ .

There was a reasonable south westerly blowing, probably a bit beyond the comfort zone for a small foam model but nevertheless Wayne was determined to give it a go. The runway is fairly smooth but the wheels are so small it just nosed over when the throttle was opened. After a few tries we all latched onto the idea of using the matting in the pits. After moving a couple of models clear the Ryan

was lined up on the matting, Wayne opened the throttle and it was away into the wild blue yonder. It certainly had plenty of performance and flew around with authority handling the wind with ease.

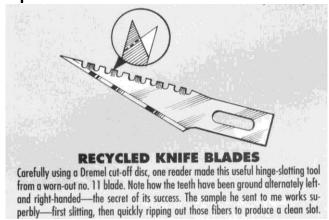


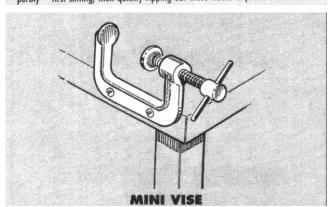
The Ryan all ready to go, but nosed over as soon as the throttle was opened.

I tried to get a photo on take-off but it all happened too quickly for my camera and too small to focus when aloft. It must have been up for about 5 minutes before Wayne brought the Ryan in for a landing. From memory it landed short of the runway and nosed over as expected. It's only a small model but looks very realistic in the air.

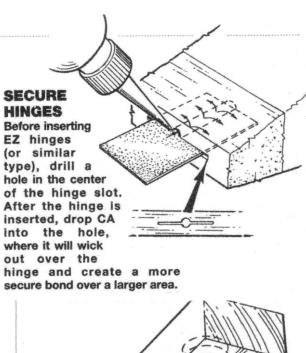


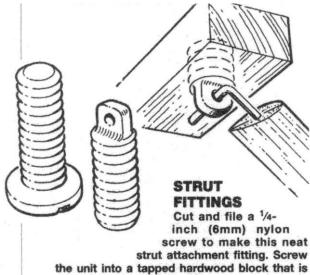
**Tips & Tricks** 





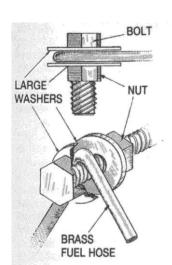
To make a vice to hold small parts, drill two holes in a 3" or 4" G clamp then screw to an edge of your work bench.





securely built into the wing structure. Broken

fittings are easily replaced.



Brass Tube Bender – To bend brass fuel tubing without kinking it, put two large washers on a suitable bolt and nip up the nut onto the fuel tube. Hold the bolt in a bench vice in compression, then you can bend the tube without kinking it.

The above tips are courtesy of Model Airplane News September 1990 – old but still relevant.







## **Coming Events**

## Corangamite Model Aircraft Club

Situated at: CAMPERDOWN RACECOURSE Camperdown -Lismore Rd

## LEURA FUN-FLY



SUNDAY 22nd FEBRUARY 2015 9AM to 5PM

Roast Beef Rolls & Refreshments available Entry by Gold Coin Donation

Contact:

Foster

(03) 55932400 0428 390 965

# WARRNAMBOOL MODEL AIRCRAFT CLUB

ANNUAL FUN FLY 28<sup>TH</sup> FEBRUARY AND THE <sup>1st</sup> OF MARCH 2015.

WE HAVE FREE CAMPING. HOT SHOWER. DISABLE TOILETS.BBQ LUNCH AND DRINKS AVAILABLE.

MAAA & VMAA RULES APPLY. CONTACTS

Geoff gbwatson7@bigpond.com Phone 0355620648 0408337518

Ken <u>ken-perrett@bigpond.com</u> Phone 0355662220 0428527139



Web Site <u>warrnamboolmac.google.sites</u>

THIS EVENT IS PROUDLY SPONSORED BY THE VMAA

he Ararat & Districts Aeromodellers Club is hosting an aerobatics fun fly event on the 7-9 March 2015.

The advertising poster for the event follows and the full event details can be found at <a href="http://www.sillmarketing.com.au/client/3DHS/2015/">http://www.sillmarketing.com.au/client/3DHS/2015/</a>
Fly Low in Ararat 2015.pdf





## Echuca Moama Model Aero Club

## **ANNUAL FUN FLY**

# Sunday April 12th 2015

## AT THE VMAA FLYING FIELD ECHUCA

ALL TYPES OF MODEL AIRCRAFT WELCOME

A great day of fun and excitement is assured Model flying for the fun of it!

Refreshments available on the day.

Contact - Fred West Secretary 0418 362100



Here's a thought. Let's make it a weekend away – go up on Saturday afternoon, have a night out, then out to the field on Sunday for the fun fly.

## Sausage Sizzle Bunnings Ballarat



**SUNNINGS**warehouse

The club received confirmation from Bunnings Ballarat

on 7<sup>th</sup> January that we are in the random draw to be held in May for a weekend sausage sizzle between July 2015 and June 2016. They are all

booked until June 2015. The letter received is follow up from the application that was submitted straight after our last event held on Sunday October  $5^{\rm th}$  2014.

The letter goes on to say that if we are interested in Friday sausage sizzles to contact the Activities Organizer for a date. I suspect they simply allocate the next available date.







#### **Event Calendar**

Jan 11th 2015 (Sun) F1 Air Race Sandown

Feb 8<sup>th</sup> 2015 (Sun) VFSAA Sport Scale – NFG (State field) Feb 21<sup>st</sup> (Sat) VFSAA Training Day – NFG (State field) Feb 22<sup>nd</sup> (Sun) LEURA FUN-FLY – Camperdown

Feb 24<sup>th</sup> – Mar 1<sup>st</sup> Avalon Airshow 2015

 $\begin{array}{lll} \mbox{Feb 28}^{th} - \mbox{Mar 1}^{st} & \mbox{Warrnambool Annual Fun Fly} - \mbox{WMAC} \\ \mbox{March 7}^{th} (\mbox{Sat}) & \mbox{VFSAA Sport Scale} - \mbox{GMAA (Geelong)} \\ \mbox{March 7}^{th} - \mbox{9}^{th} & \mbox{Aerobatics fun fly} - \mbox{ADAC (Ararat)} \\ \mbox{March 7}^{th} - \mbox{8}^{th} & \mbox{Opening of State Field (Bairnsdale)} \\ \end{array}$ 

March 12<sup>th</sup>-15<sup>th</sup> F1 Grand Prix – Albert Park

March 29<sup>th</sup> BRMFC Annual Open Day – Cancelled
March 29<sup>th</sup> Annual Twins & More Day – NFG State Field

April 3<sup>rd</sup> Good Friday – Easter weekend April 9<sup>th</sup>-19<sup>th</sup> MAAA 68<sup>th</sup> Nationals – Brisbane

April 12<sup>th</sup> Echuca Moama Annual Fun Fly – VMAA

Flying Field Echuca.

April 25<sup>th</sup>/26<sup>th</sup> VMAA Trophy

That's all for now. Good flying. G.W & R.C.

## Stop Press! Binding AFHSS Rx to Aurora 9

I was talking to Wayne Goodwin on Tuesday (27<sup>th</sup>) morning and he was telling me about a "park flyer" he has bought that has a Hitec compatible AFHSS receiver. He managed to bind the receiver to the Hitec Aurora 9 (not 9x) transmitter, but then found that the binding to all the other models stored in the Tx had been lost. He then had to go through the process of rebinding each model.

If anyone can shed some light on what has gone wrong it would be much appreciated?





